# **MOSCOW ECONOMIC FORUM**

# Deepened BRICS Cooperation: A New Growth Engine for Eurasia

The 2<sup>nd</sup> Euro-Asia Economic Forum, Eurasian Economic Union Speaker: Yuhua WU (Werner), China April 1<sup>st</sup>, 2024

# Contents





BRICS Economic Cooperation: Current Status

02 Cc to

BRICS EconomicCooperation: Contributionto the Eurasian Economy



BRICS Cooperation: Present Challenges



BRICS Cooperation: Future Development



BRICS Cooperation: Global Significance



BRICS Cooperation: Summary





~~~

# BRICS Economic Cooperation: Current Status



### **Evolving Cooperation Mechanisms**

### **Closer trade ties**

- Remarkable economic growth
- The combined GDP of BRICS countries as a proportion of the global GDP has grown steadily over recent years. In 2022, the share exceeded 25%, which demonstrates their role as an economic engine.
- The BRICS trade volume has continued to grow.
  Bilateral trade between China and Russia hit \$190 billion in 2022, a new high.

Consolidation of investment cooperation

Mutual investment • between BRICS countries surging. Chinese is investments in Brazil have seen a consistent both project rise in number and investment scale, as they continue to drive local economic growth.

Improvements in multilateral cooperation mechanisms

•

With constant improvements, cooperation mechanisms such the New as Development Bank and the BRICS Contingent Reserve Arrangement have provided member countries with stronger financial support.

### Leveraging Economic Complementarity

# BRICS countries have bolstered economic growth in Eurasia

 BRICS cooperation has promoted economic complementarity in Eurasia. Through shared markets and trade facilitation, BRICS countries have recorded an annual average economic growth rate surpassing the global average. BRICS countries have harnessed the power of economic complementarity

 BRICS countries, with industrial division of labor and technological cooperation, have fully leveraged their respective economic strengths to jointly address global economic challenges and enhance their global competitiveness.

### **BRICS vs. G20**

The BRICS distinct itself from G20 in many aspects. The BRICS Summit (which is an acronym of the current members Brazil, Russia, India, China and South Africa) hosted by South Africa, and the G20 Summit held in India, in August and September respectively, are polarizing examples.





### **BRICS vs. G20**

000 a00 Both summits were dominated by the "China factor": BRICS, which had substance, was essentially showcasing Chinese diplomacy at its best, because after Beijing brokered the historic Iran-Saudi Arabia rapprochement in March 2023, at BRICS, both Middle Eastern powers together with UAE, Ethiopia, Egypt and Argentina, were welcomed into what is now the BRICS+, putting the largest producers and consumers of oil on one table.

At the G20 Summit in Delhi, which was more about symbolism as a two-in-one attempt by Prime Minister Modi to make India the West's bridge to the Global South.


The fundamental difference between G20 and BRICS+ is that the G20 remains an extension of the G7 with strong geopolitical overtones.

Conversely, BRICS+, spearheaded by China, is clear on its geopolitical and geo-economic vision and will to play an active role in a world where the Global South is the pivot. Hence, deepening interaction in local currencies among BRICS states is on the agenda of the organization.



 $\mathbf{02}$ 

# BRICS Economic Cooperation: Contribution to the Eurasian Economy



### **Promoting Regional Economic Growth**



## Advancing Trade and Investment Facilitation

#### **1. BRICS countries have recorded sustained economic growth**

BRICS countries have maintained growth rates above the global average. China's GDP growth rate hit 6.1% in 2022, accounting for more than 30% of the global growth.

#### 2. BRICS countries demonstrate enormous trade potential

The BRICS trade volume has kept growing each year. Trade between China and Russia, for example, reached \$357.9 billion in 2022, up 29.3% year on year.

### **3.BRICS** countries have consistently improved their investment environments

BRICS countries have streamlined foreign investment approval processes and provided tax incentives. For instance, in recent years, Brazil has cut its corporate income tax to attract foreign investment.

#### 4. BRICS countries promote global economic growth

BRICS countries, by strengthening cooperation, have collectively advanced global economic growth. For example, the New Development Bank has been offering low-cost loans to member states.

37



03

~~~~

BRICS Cooperation: Present Challenges



### **Unbalanced Economic Development**

#### Rapid economic growth of BRICS countries

BRICS countries have sustained growth rates above the global average in recent years. China has maintained GDP growth rates of over 6%, and significant growth has also been observed in India and Brazil.

#### **Economic disparities among BRICS countries**

Significant economic disparities exist within BRICS countries. China's economy, for instance, is significantly larger than other members, while economies like South Africa are relatively smaller and less developed.

### **Interference from Geopolitical Risks**

BRICS countries have promoted economic growth in Eurasia

 The BRICS cooperation mechanism has furthered economic ties and fostered growth in Eurasia. For example, in 2022, the BRICS trade volume accounted for 23.9% of the global total, making BRICS a key player in the world economy.

### Geopolitical risks are affecting BRICS cooperation

 Geopolitical risks such as border disputes and security threats can disrupt stable BRICS cooperation. For instance, the border disputes between certain two countries have repeatedly hindered progress in BRICS cooperation.



**04** 

# **BRICS Cooperation: Future Development**



### **Strengthening Financial Cooperation**

## Financial cooperation among BRICS countries continues to deepen

BRICS countries have established mechanisms including the New Development Bank and BRICS Contingent Reserve Arrangement to strengthen cooperation and build mutual trust in the financial sector.

**BRICS** economies are growing rapidly

BRICS countries have maintained growth rates above the global average, as they become a driver of global economic growth. BRICS countries are expanding their trade potential

As the BRICS trade volume grows larger each year, member countries have optimized their trade structure, showcasing immense potential for trade and collaboration. Copyright © 2024. All rights reserved.

### **Seeking Cooperation in Sci-Tech Innovation**

### BRICS countries showcase enormous potential for sci-tech cooperation

BRICS countries, equipped with abundant scitech resources and talent reserves, provide ample space for collaboration in science and technology, allowing them to jointly advance sci-tech innovation.

000

### BRICS sci-tech cooperation facilitates economic cooperation in Eurasia

BRICS countries can strengthen economic ties in Eurasia and facilitate regional economic integration through sci-tech cooperation.



#### International sci-tech competitiveness of BRICS countries

BRICS countries have recorded outstanding performance in sci-tech innovation: their exports of high-tech products have reached nearly \$6 trillion, accounting for around 28% of the world total; 590,000 scientific papers were published by BRICS countries, roughly 27% of the global academic output.


### BRICS sci-tech cooperation has yielded fruitful results

Joint sci-tech projects among BRICS countries in fields including 5G and AI are on the rise, driving technological progress and industrial upgrading.



**05** 

# **BRICS Cooperation: Global Significance**





## **Providing New Drivers of Global Economic Growth**

#### **1. BRICS economies are growing rapidly**

The GDP growth rates of BRICS economies consistently outpace the global average. For instance, both China and India have recorded annual growth rates above 6%, making them vital drivers of global economic growth.

#### 2. BRICS countries boast enormous trade potential

The BRICS trade volume has kept growing. In 2022, China's trade with BRICS countries exceeded \$11 trillion, accounting for nearly a third of China's total foreign trade volume.

#### 3. BRICS countries are deepening investment cooperation

BRICS countries continue to launch new investment projects, such as China's investments in Russia and Brazil, injecting fresh impetus into local economic development.

#### 4. BRICS countries are promoting global governance

BRICS countries, through platforms like the BRICS Summit, call for the reform of the global governance system, as they strive to enhance the representation of emerging markets and developing countries, giving them a greater say.



## Driving Reform and Improvement of the Global Governance System

### **1. BRICS economies are growing rapidly**

The combined GDP of BRICS countries as a proportion of the global GDP has grown steadily over recent years. In 2022, BRICS countries accounted for 23.9% of the global GDP, demonstrating their potential as a new growth engine.

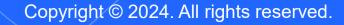
### 2. BRICS countries drive global governance reform

Through mechanisms like meetings of BRICS leaders, BRICS countries have proposed global development initiatives, providing fresh momentum for the global governance system.



06

BRICS Cooperation: Summary





### Prof. Yuhua WU (Werner) Email:btsgcx@163.com

#### **Current Roles & Responsibilities:**

Doctorate of Business Administration, Master of Economics (Dipl. Kfm.), Senior Economist, Professor, Researcher Executive President of Shanghai Zhangjiang High-tech Park Development Co., Ltd. & the Yangtze River Delta Sci-tech City Director of Executive Committee of Foreign Invested Companies (ECFIC) of China Association of Enterprises with Foreign Investment (CAEFI)

Standing Member of Shanghai Committee of Chinese People's Political Consultative Conference (CPPCC) and Sector Convener Founder and Chairman of the Council of the Artificial Intelligence Research Institute at Donghua University Global Vice Chairman of the Federation of German-Chinese Alliance (Bundesverband Deutsch-Chinesische Allianz, BDCA)

#### Past Roles & Responsibilities:

Chief Representative and General Manager for European region, Director of Investment and Consulting Management, Planning & Finance, China Baowu Steel Group

VP of BD Asia-Pacific at Siemens AG, Senior Vice President of China, Chief Export Control Officer, President of Siemens Real Estate Investment, CFO BU Intelligent Traffic Management Systems at Siemens Ltd., China

Regional Director at ALSTOM (China) Investment Co., Ltd. General Manager of Alstom Technical Services Great China.

Prof. WU's areas of expertise include science, technology, economics, law and multi-languages built upon his 16 years' living and working experience in Europe. He has been working with the largest central government-owned company, multinational companies, private companies and high-tech zones with successful track records in a wide array of industrial fields, such as iron and steel, energy, transport, health care, design-construction-operation of various industrial/high-tech parks. Prof. WU has held many key leadership positions, including strategic planning & corporate development, marketing, government & stakeholder affairs, sales & technical services, product and project business, investment & financing, R&D, M&A, IPR and global shared services (finance, tax, legal, compliance, real estate). These laid a solid foundation for him to be a successful international business leader in different companies, functions and political and cultural environment, especially between China and Germany.

Prof. WU is the winner of the first prize in China's National Competition in German and the second prize of scientific and technological Progress Shanghai. In recognition of his outstanding contributions, he has been awarded a series of honors by China Baowu Steel Group, Siemens Group, Chinese central government and local governments.



